IDAHO STEM ACTION CENTER TRAVEL REMBURSEMENT FORM

STEM AC Use Only					
23 st 5990					
<u>0</u> 1000 <u>0</u> 1001 <u>0</u> 1240					

Important: Read the Travel Policies prior to submitting. Not completing required sections or submitting required documentation may result in a delay in payment or make you ineligible for reimbursement. All fields with an (*) Asterisk are required (follow the arrow to navigate fields). Once all required fields are completed a submit button will appear; if you do not see the submit button, you are missing a required field.

(Payment may take up to 30 days to process after receipt of all documents. For questions, please contact finance@stem.idaho.gov).

Name of Traveler: $\underline{\underline{M}}$	Mailing Address (Must be the same	: 802 W	V. Bannock St.		
Email Address:mariecurie@science.aol				e, ID 83702	
Phone Number: (111	_ STEM AC Contac	t: Eric	a Compton		
Purpose of Travel:	None				
Meeting Address: 3	15 Falls Ave., Twin Falls, ID	Meeting Da	ites: _0	1/02/2000	_to_01/03/2000
Did You					
Carpool: No	With:				
Share Lodging: No	With:				

Date	Departure Time (Add for travel days only)	Location (Departure Address)	Arrival Time (Add for travel days only)	Location (Arrival Address)	Mileage (Rate :625) .655	Meals (Per Diem)
01/02/2000	5:00pm	802 W. Bannock St. Boise, ID 83702	7:00pm	315 Falls Ave. Twin Falls, ID	127.82	\$30.25
01/03/2000	4:30pm	315 Falls Ave. Twin Falls, ID	6:30pm	802 W. Bannock St. Boise, ID 83702	127.82	\$33.00
01/01/2000	0:00 am	Depart Address (Home or Meeting)	0:00 am	Arrival Address (Meeting or Home)	0	\$0
01/01/2000	0:00 am	Depart Address (Home or Meeting)	0:00 am	Arrival Address (Meeting or Home)	0	\$0
01/01/2000	0:00 am	Depart Address (Home or Meeting)	0:00 am	Arrival Address (Meeting or Home)	0	\$0
01/01/2000	0:00 am	Depart Address (Home or Meeting)	0:00 am	Arrival Address (Meeting or Home)	0	\$0
01/01/2000	0:00 am	Depart Address (Home or Meeting)	0:00 am	Arrival Address (Meeting or Home)	0	\$0
	nbursable Expens	es (Receipts Required – no meal	or gas receipts)	Total	\$167.44	\$63.25

Date(s):

ltem	Total Cost	Attach Receipts
Flight	\$0.00	
Luggage Fee	\$0.00	
Lodging	\$150.00	10,
Public Transportation	\$0.00	Luggage Receipt
Parking	\$0.00	
Car Rental	\$0.00	
Registration	\$0.00	
Other	\$0.00	

Sub-total 2: \$150.00

Signature, Traveler

\$380.69 TOTAL REIMBURSEMENT:

Date

Marie Curie 02/02/2023

STEM AC Authorized Signature

Date

Sub-total 1:

\$230.69

W-9 Form

(Do not attach if you've previously received payment from STEM AC)



Other Attachments (*required):

*Agenda Map (mileage required)

Attached Map

(Rev. October 2018 Department of the Treasury Internal Revenue Service

Request for Taxpayer Identification Number and Certification

▶ Go to www.irs.gov/FormW9 for instructions and the latest information.

Give Form to the requester. Do not send to the IRS.

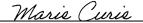
			me (as shown on your income tax return). Name is required on this line; do not leave this line blank)										
		_	e Curie											
	2 Business name/disregarded entity name, if different from above													
Print or type. Specific Instructions on page 3.														
Print or type c Instruction			Limited liability company. Enter the tax classification (C=C corporation, S=S corporation, P=Partne Note: Check the appropriate box in the line above for the tax classification of the single-member or	. ,							•	-	ortina	
Print o	Note: Check the appropriate box in the line above for the tax classification of the single-member owner. Do not check LLC if the LLC is classified as a single-member LLC that is disregarded from the owner of the LLC is another LLC that is not disregarded from the owner for U.S. federal tax purposes. Otherwise, a single-member LLC that is disregarded from the owner should check the appropriate box for the tax classification of its owner.													
ecif			Other (see instructions) ►				(A	pplies t	o accour	ts mai	ntained	outside	the U.	S.)
ŝ	· <mark>5</mark>	Ac	dress (number, street, and apt. or suite no.) See instructions.	Reque	ester's	name	e and address (optional)							
See	8		Vest Bannock Street											
	6	6 Ci	y, state, and ZIP code											
			e, ID 83702											
	7	Lis	account number(s) here (optional)											
Pa	rt		Taxpayer Identification Number (TIN)											
			IN in the appropriate box. The TIN provided must match the name given on line 1 to a		So	cial s	ecur	ity nı	ımber					
resid	ent	alie	holding. For individuals, this is generally your social security number (SSN). However, n, sole proprietor, or disregarded entity, see the instructions for Part I, later. For other your employer identification number (EIN). If you do not have a number, see <i>How to g</i> i		1	1	1	-[2 2	-	- 3	3	3	3
TIN, I	ate	er.	•		or									
	Note: If the account is in more than one name, see the instructions for line 1. Also see What Name and Employer identification number													
Numl	ber	To	Give the Requester for guidelines on whose number to enter.				_							
Par	t	Ш	Certification											
Unde	r p	ena	ties of perjury, I certify that:											
2. I a	m r	not	per shown on this form is my correct taxpayer identification number (or I am waiting for subject to backup withholding because: (a) I am exempt from backup withholding, or (b RS) that I am subject to backup withholding as a result of a failure to report all interest) I have	e not l	been	noti	ified	by the	Inte				

- no longer subject to backup withholding; and
- 3. I am a U.S. citizen or other U.S. person (defined below); and
- 4. The FATCA code(s) entered on this form (if any) indicating that I am exempt from FATCA reporting is correct.

Certification instructions. You must cross out item 2 above if you have been notified by the IRS that you are currently subject to backup withholding because you have failed to report all interest and dividends on your tax return. For real estate transactions, item 2 does not apply. For mortgage interest paid, acquisition or abandonment of secured property, cancellation of debt, contributions to an individual retirement arrangement (IRA), and generally, payments other than interest and dividends, you are not required to sign the certification, but you must provide your correct TIN. See the instructions for Part II, later.

Sign	
Here	

U.S. person ▶



Date ► /////2_/

General Instructions

Section references are to the Internal Revenue Code unless otherwise

Future developments. For the latest information about developments related to Form W-9 and its instructions, such as legislation enacted after they were published, go to www.irs.gov/FormW9.

Purpose of Form

An individual or entity (Form W-9 requester) who is required to file an information return with the IRS must obtain your correct taxpayer identification number (TIN) which may be your social security number (SSN). individual taxpaver identification number (ITIN), adoption taxpayer identification number (ATIN), or employer identification number (EIN), to report on an information return the amount paid to you, or other amount reportable on an information return. Examples of information returns include, but are not limited to, the following.

• Form 1099-INT (interest earned or paid)

- Form 1099-DIV (dividends, including those from stocks or mutual funds)
- Form 1099-MISC (various types of income, prizes, awards, or gross proceeds)
- Form 1099-B (stock or mutual fund sales and certain other transactions by brokers)
- Form 1099-S (proceeds from real estate transactions)
- Form 1099-K (merchant card and third party network transactions)
- Form 1098 (home mortgage interest), 1098-E (student loan interest), 1098-T (tuition)
- Form 1099-C (canceled debt)
- Form 1099-A (acquisition or abandonment of secured property)

Use Form W-9 only if you are a U.S. person (including a resident alien), to provide your correct TIN.

If you do not return Form W-9 to the requester with a TIN, you might be subject to backup withholding. See What is backup withholding,

Hotel 101

INVOICE

802 W. Bannock St. Boise, ID 83702

16-Nov-2021 Invoice #2334889 PO 456001200

111-234-5678 Att: Ms. Marie Curie

mariecurie@science.edu

Dear Ms. Marie Curie,

Please find below a cost-breakdown for the recent work completed. Please make payment at your earliest convenience, and do not hesitate to contact me with any questions.

Many thanks,

Hotel 101

#	Item Description	desc	Amount	Total (€)
1	suite room	1 night	125.00	125.00
2				-
3				-
4				-
5				-
6				-
7				-
8				-
Subtota	al Company			125.00
Sales T	ax (20%)			25.00
Total				150.00

Many thanks for your custom! I look forward to doing business with you again in due course.

Payment terms: to be received within 60 days.

IDX STUDENT SHOWCASE INFORMATION WEST/CENTRAL IDAHO

This document contains important information about preparing for the IDX West/Central Student Showcase on **Saturday**, **November 16th**.

Showcase Location: College of Southern Idaho, Student Union Building

315 Falls Avenue, Twin Falls, ID 83301

Confirmation Form: All registered teams must complete the Confirmation. Form, <u>available at this link</u>, by Monday, November 10th at 12:00 noon (MST). You will not d the following information:

- Team Name
- Number of students
- Number of coaches
- URL of Team Website: Be sure that the site publis ed, and able to be accessed by parties outside your school or organization. If y usquire assistance publishing your website, please contact your organization is T De, or Francesca Bessey at stemsupport@idaho.stem.gov

Directions: From I-84: take exit 173 to me. a on. S-93 S toward Twin Falls. Turn south at the light at the end of the offrame uning uno. the interstate. Cross over the scenic Snake River Canyon via the Perrine Bridge, and to Twin Falls. As highway 93 enters the city it becomes Blue Lakes Aven a. Processouth on Blue Lakes Ave. for approximately one mile until you reach Falls Avenue. Turn right on Falls and continue for half a mile until you reach the CSI campus entrance.

Parking Infor .ation: Park i one of the lots to either side of the Falls Ave. campus entrance. The Student Inion on the porth (far) side of the building straight ahead of the entrance drive.

Schedule of Eve. 's:

11:00am: Registration and Set-up. During registration, your team will be assigned a table number and slot in the judging line-up. You will have approximately 60 minutes to set up your table.

11:30am: Coach's Meeting

11:30am-1:30pm: Lunch available for students and coaches in the Cafe (upstairs). Please be aware of your team's judging timeslot before bringing your students to lunch.

12:00pm-1:45pm: Teams present before judges at team tables. Presentation slots are 8 minutes: 5 minutes for presentation and 3 minutes for Judge Q&A. Please be ready at your table at least 5 minutes prior to your assigned time slot. Students should be ready to present having visited the bathroom, gotten water, etc.

1:45pm-2:30pm: Open Showcase for students, families & members of the public. During this time, Student's Choice ballots will be distributed to each team. Students will be asked to visit the other teams' tables and vote on their favorite project **that is not their own**. Student's Choice ballots must be submitted by 2:30pm.

2:30pm-3:00pm: Break down and pack up.

3:00pm: Awards Ceremony & Closing Remarks

What to Bring:

- The team's 3D-printed prototype, as well as previous iter 'ions, rud'mentary (i.e. cardboard) prototypes, sketches and other ma' rials at si. v t' a team's iterative process
- Display or other prepared visual materia
- Fully charged laptop for displaying team 'c site c slideshow (if using a slideshow). We cannot guarantee that every table will have direct access to power, so we recommend bringing one or more of the following stack-co (cruarged) laptop, power strip, extension cord.
- It is not required to bring printer, but you may do so if you wish. (Keep in mind the above guidelines about policy.)
- Games, books, carcs, home " x, etc. to keep students busy during other teams presentations and judge deliberations. We try to run the Showcase as efficiently as possible, but uncertainty the down time! Have your students be prepared with something to do, especially if they be the down time!

Photograp. "

Photos and vic. will be not during the event. Please complete any photo releases required by your school point the event. These photos will be used on our website and Facebook page. They will NOT be used for commercial purposes. You do not need to bring these releases. If there is a student we are not allowed to photograph, please email us ahead of time so we can make our photographer aware.

Showcase Submission Criteria:

As a reminder, teams will be judged according to the following submission requirements. Please see the attached rubric for full judging criteria:

1. Solution Prototype:

- a. A physical representation of the solution idea created primarily by 3D printing.
- b. Prototype should be thoughtfully designed and respond to the theme in a meaningful way.
- c. Teams are highly encouraged to bring and display previous prototypes and iterations, including failed prints, that help tell the story of the team's process.

2. Digital Documentation:

- a. A minimum one-page website detailing the team's process and what they have learned. Structure/platform of the website is up to the team.
- b. Webpage should include both visual (photos/video) and written content.
- c. Coaches are permitted to assist students with documentation (capturing photo or video) but not direct content creation.
- d. In order to streamline judging on the day of the Shavcase dams must submit their websites by Monday, November 10th to act ance regiew.

3. Presentation:

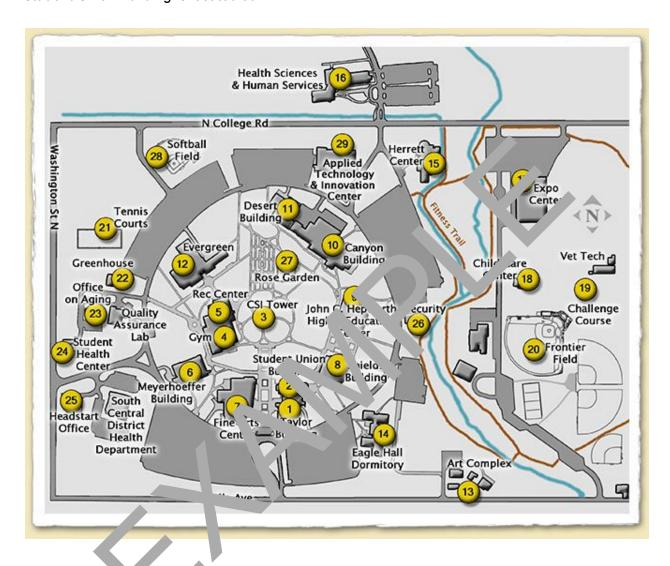
- a. A presentation of no more than 5 minutes introducing the team idea and describing the design process.
- b. Include information about the solution. Yow the team erries d at the idea, challenges encountered, changes more, role of individual team members and how the team might reiterate the resign of effuture.
- c. A slideshow is NOT required, hov 🦡 r tea. r may use one if they wish.
- d. The presentation will be followed up by 3-minute Q&A with the judges. Students should be prepared answer judge questions independently, without assistance from the Coach.

4. Visual Materials:

- a. Each team will be a otteo and affi.) table to display the prototype, previous iterations are any accompanying visual materials.
- b. Team preser ations w take place at team tables
- c. No specifical materials are required however teams will receive a "Display" so re based a how mey use the space to explain their idea and process.

College of Southern Idaho Campus Map:

Student Union Building is located at #2



From: 802 W Bannock St, Boise, (Ada), ID.

To: 315 Falls Ave, Twin Falls, (Twin Falls), ID.

Total Distance: 127.82 miles **Total Time:** 2 hrs 5 min

Α

802 W Bannock St, Boise, (Ada), ID.

Distance: 127.816 miles **Time:** 2 hrs 5 min

	Directions	Distance	Total Distance	
1.	Start out going northwest on W Bannock St toward N 9th St.	0.05 miles	0.05 miles	Show Step Map
2.	Turn left onto N 9th St.	0.13 miles	0.18 miles	Show Step Map
3.	Turn left onto Main St.	0.5 miles	0.68 miles	Show Step Map
4.	Main St becomes W Main St.	0.07 miles	0.75 miles	Show Step Map
5.	W Main St becomes Warm Springs Ave.	0.11 miles	0.86 miles	Show Step Map
6.	Turn right onto S Broadway Ave.	0.46 miles	1.32 miles	Show Step Map
7.	S Broadway Ave becomes US-20 E/US- 26.	2.74 miles	4.06 miles	Show Step Map
8.	Turn left to take the US-20/US-26 ramp.	0.23 miles	4.29 miles	Show Step Map
V	Merge onto I-84 E.	117.91 miles	122.2 miles	Show Step Map

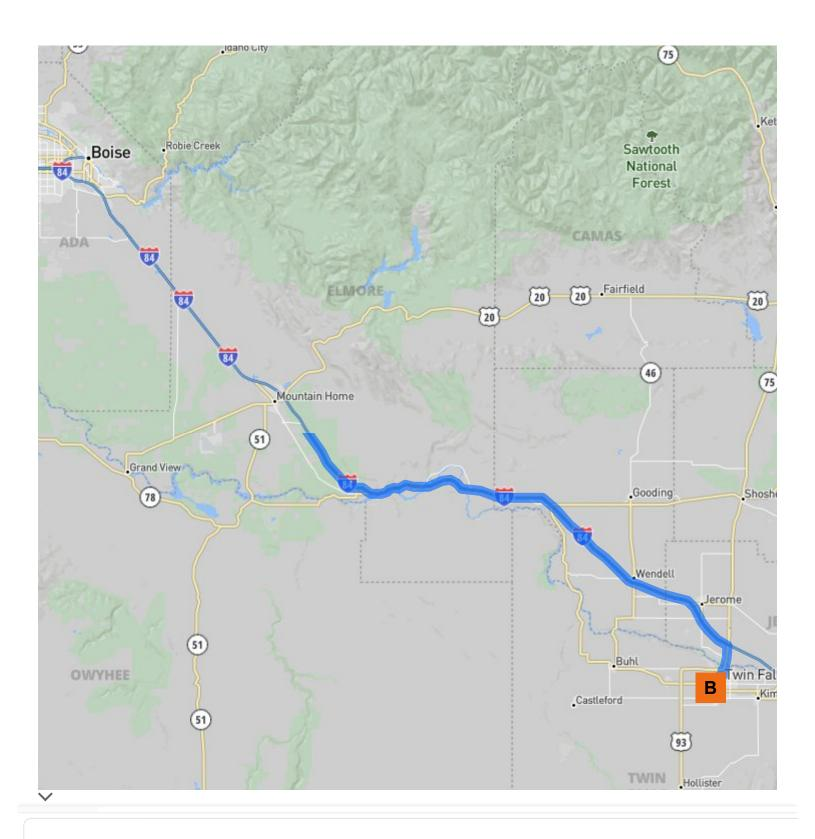
Caraway Perracotta Cookware Set -Non-Toxic, Non-Stick, Ceramic Cookware This complete set of our non-stick ceramic coated cookware has everything you'll need for cooking healthy in your kitchen, staying organized, and looking good while doing so. Contains a Fry Pan, Sauce Pan, Saute Pan, Dutch Oven and a storage system for your pans and I

	Directions	Distance	Total Distance	
12.	Stay straight to go onto US-93.	3.39 miles	126.05 miles	Show Step Map
13.	Stay straight to go onto US-93/Blue Lakes Blvd N.	0.99 miles	127.04 miles	Show Step Map
14.	Turn right onto Falls Ave.	0.77 miles	127.81 miles	Show Step Map

В

315 Falls Ave, Twin Falls, (Twin Falls), ID.

Caraway Perracotta Cookware Set -Non-Toxic, Non-Stick, Ceramic Cookware This complete set of our non-stick ceramic coated cookware has everything you'll need for cooking healthy in your kitchen, staying organized, and looking good while doing so. Contains a Fry Pan, Sauce Pan, Saute Pan, Dutch Oven and a storage system for your pans and I



Caraway Perracotta Cookware Set -Non-Toxic, Non-Stick, Ceramic Cookware This complete set of our non-stick ceramic coated cookware has everything you'll need for cooking healthy in your kitchen, staying organized, and looking good while doing so. Contains a Fry Pan, Sauce Pan, Saute Pan, Dutch Oven and a storage system for your pans and I

Caraway Perracotta Cookware Set Non-Toxic, Non-Stick, Ceramic
Cookware

This complete set of our non-stick ceramic coated cookware has everything you'll need for cooking healthy in your kitchen, staying organized, and looking good while doing so. Contains a Fry Pan, Sauce Pan, Saute Pan, Dutch Oven and a storage system for your pans and I